Vancouver Plan: A Discussion with Experts about Planning & Growth



Vancouver Plan – Community Discussions and Events

Fall Engagement: Emerging Directions (Oct – Nov)

Big Ideas, policy directions and different approaches to grow



Five Council Workshops (Sept, Oct, Nov, Feb, Mar)

Today's Workshop

How will decisions about future population, household and job \bullet growth impact Vancouver's land use planning and equity and climate action goals?

How can we make Vancouver more livable and sustainable?

The Vancouver Plan is our opportunity to meet key challenges and create a city with:





More Equitable Housing and Neighbourhoods

Climate Protecti and Restored that Works

Your choices will lead to a new plan for the entire city, called the Vancouver Plan.

for All

engagements and have a chance to win a \$50 gift card to a local busines



「「「「「「「」」」」「「「」」」「「「」」」「「」」」「「」」」」 ਦਾਂ ਜਾਂ ਵਧੇਰੇ ਜਾਣਕਾਰੀ ਲਈ, ਕਿਰਪਾ ਕਰਕੇ ਵੱ



Planning Vancouver Together

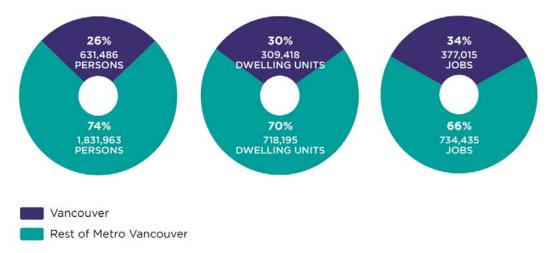
Planning Vancouver **Together**



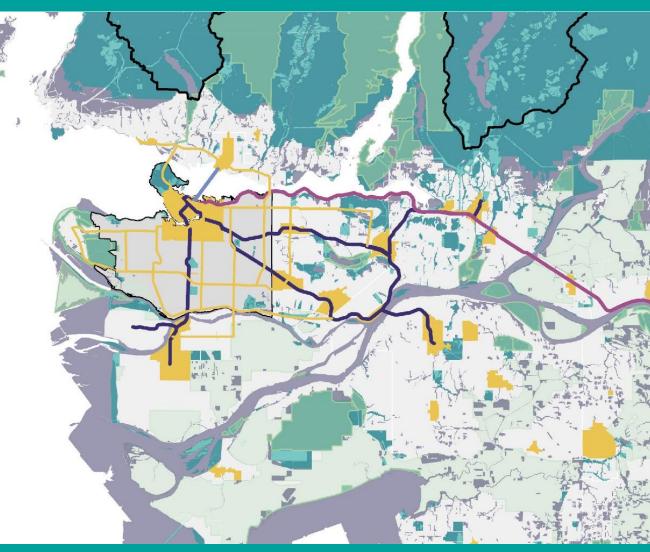
Prominent city in a prosperous region

Vancouver is the vibrant, urban centre of a prosperous, growing region

People, Dwelling Units and Jobs in Vancouver and in the Region, 2016



Source: Statistics Canada



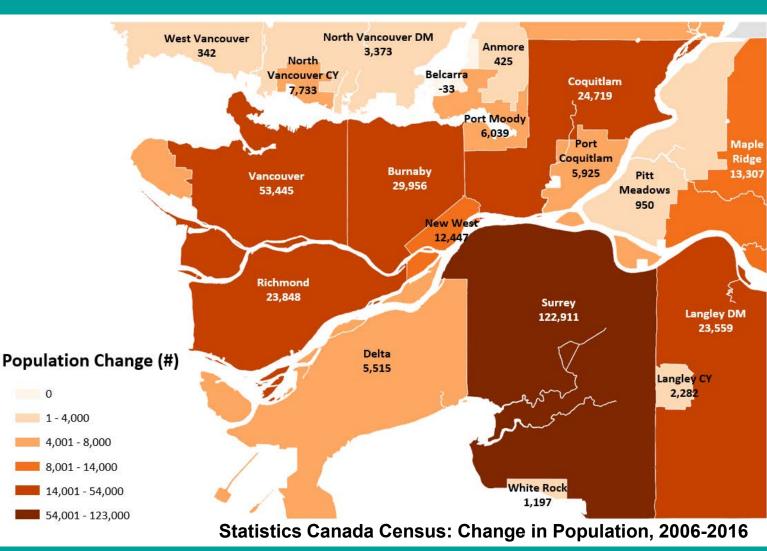


Planning Vancouver **Together**

Population growth across the region

The Vancouver metro region is growing, especially in the cities of Surrey, Vancouver and Burnaby

Population growth is expected to continue



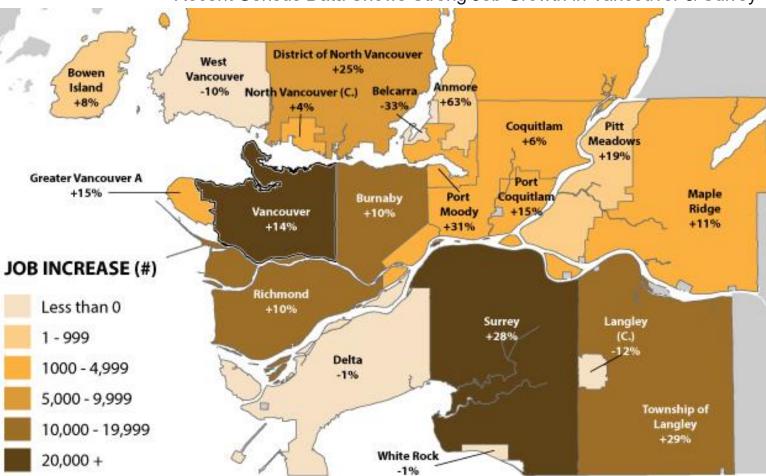


Jobs growth across Metro Vancouver

Vancouver plays an important and **unique role in the regional economy**

Vancouver continues to be a **preferred location for employers** with ~ 70% of the office space under construction regionally

Job growth is expected to continue



Statistics Canada Census: Change in # of Jobs, 2006-2016

Recent Census Data Shows Strong Job Growth in Vancouver & Surrey



Vancouver's Role in the Regional Economy

Emerging Clusters

Green

Economy

Medical

Key Drivers of Job Growth in Metro Vancouver

Established Sectors



Gateway and Transportation









Information/ Cultural



High Tech



Finance, Insurance and **Real Estate**



Video Games and Interactive കക Media

Technologies

Source: Metro Vancouver: Regional Economic Prosperity Service

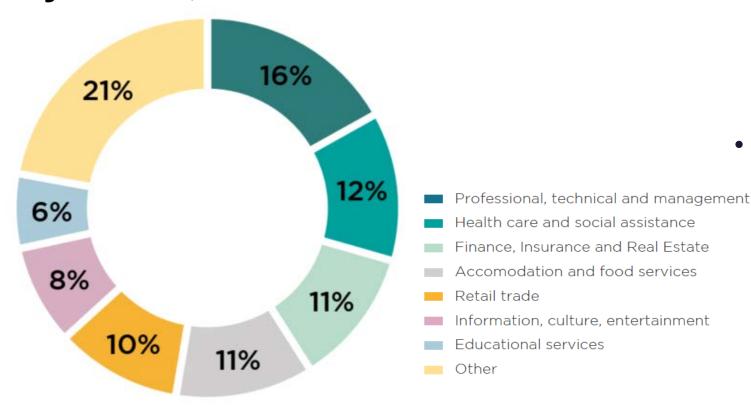
Vancouver's economic strength

- Large and growing concentration of jobs in professional, scientific and technical services
- Higher than average growth in information & cultural industries - 39% growth in jobs vs. 0% in rest of region
- Regional centre for knowledge based industries and innovation



A diverse & growing workforce needs housing

% of Jobs in Vancouver (CY) by Sector, 2016



- Forecasts show the need to accommodate up to 184,000 additional jobs in Vancouver by 2051
- Housing is needed to:
 - Attract and retain labour
 - Address traffic and climate impacts of commuting -40% of Vancouver's workforce commutes



Immigration coming to the region & the city

- From 2006 2019, **85%** of all immigrants to B.C. settled in Metro Vancouver
- Trends are expected to continue with increased federal immigration targets to help the economy recover from COVID-19, drive future growth, and create jobs for middle income Canadians

City of Vancouver 30% 26.2% 25% 23.0% 21.5% 20% 15% 10% 5% 0% 2011 to 2016 2001 to 2005 2006 to 2010

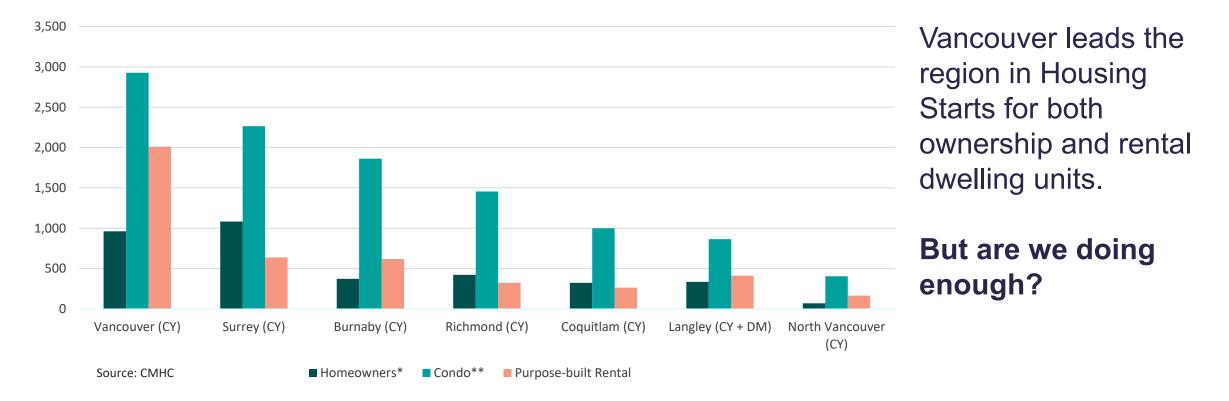
% of Metro Vancouver Immigrants Settling in

Source: Statistics Canada, BC Stats



Housing Construction starts in Vancouver

10-Year Average Housing Starts, Select Metro Vancouver Municipalities, 2011-2020



*Owners of freehold units (the owner owns the dwelling and lot outright). Freehold units are mostly made up of single-detached houses but can also include duplexes. **Condos (including strata-titled) are individual dwelling units which are privately-owned, but where the building and/or land are collectively owned by all dwelling unit owners. Condos can come in the form of apartments, row houses and duplexes.

Planning Vancouver **Together**

Vancouver continues to be a city of renters

- Vancouver has a much higher share of renters than the region 53% of households were renters compared to 36% in the region
- Vancouver has a higher proportion of lower and moderate income households

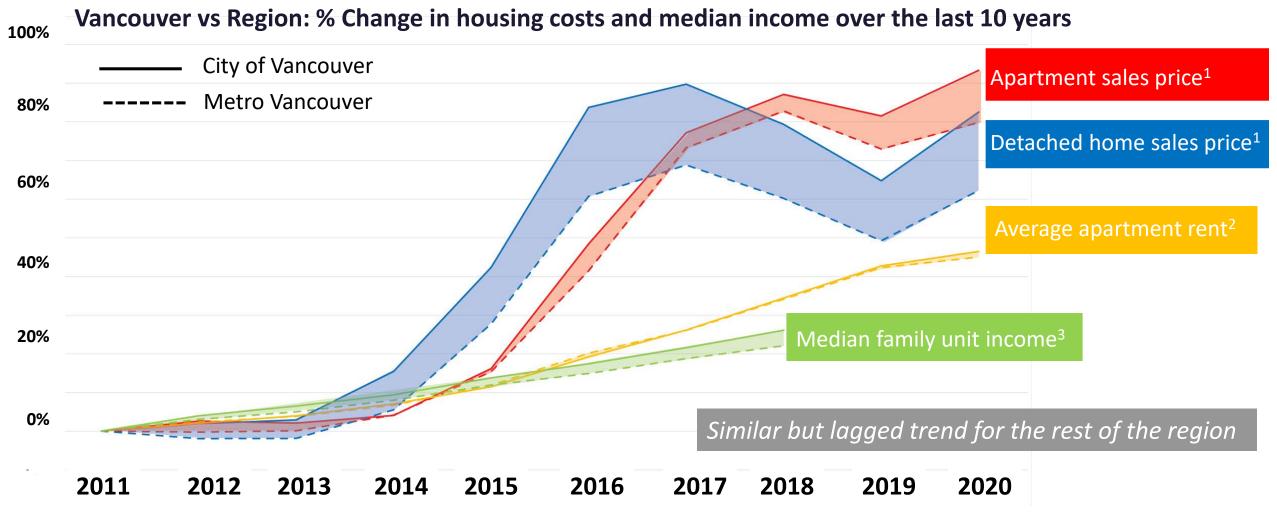








Rapidly escalating housing prices outpaces income growth



Sources:

1. Benchmark prices from MLS Home Price Index. All data for Vancouver East and Metro Vancouver in October of each respective year.

2. CMHC 2020 Rental Market Report.

3. Statistics Canada Income Statistics Division, Taxfiler Median Income is shown for all family units

Serious impacts on existing and new residents



Families are increasingly priced out of the Vancouver housing market - share of families have declined from 34% to 31% between 2001 to 2016

High number of renters (20,000) spend more than 50% of their income on rent

Seniors make up the highest share of renter households in core housing need (46%)

Indigenous individuals are over-represented among people facing homelessness, making up **33%** of the total homeless count in 2020.

New high income workers compete for existing housing supply, pushing up prices and rents and displacing current residents.



A bold plan for the City's future will provide equitable housing supply, build economic opportunity, and achieve our Climate goals.



Planning Vancouver Together



Thank You

Planning Vancouver Together

