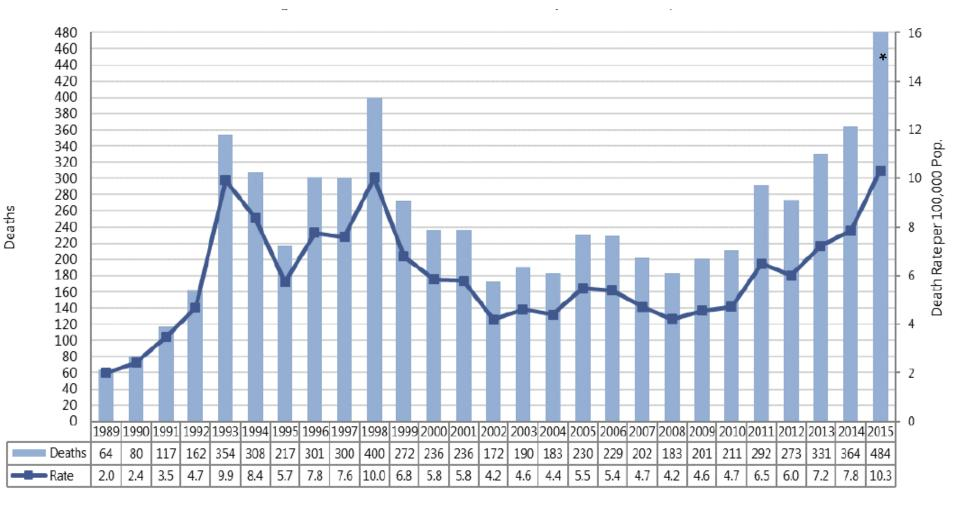
## BC's Opioid Overdose Response Strategy

Presented to Vancouver City Council Dr. Bonnie Henry Deputy Provincial Health Officer



### Illicit overdose deaths and rate per 100,000



#### \* Provisional - subject to change as cases closed

http://www2.gov.bc.ca/assets/gov/public-safety-and-emergencyservices/death-investigation/statistical/illi**etechug.poffum 3f2016** 2016 Jan-May 31 (i.e. 5/12) = 308 Columbia Provincial Health Officer



### Illicit Drug Overdose Deaths by Region, 2007-2016\*

| Region                      | 2007 | 2008 | 2009 | 2010 | 2011 | 2012 | 2013 | 2014 | 2015 | 2016* |
|-----------------------------|------|------|------|------|------|------|------|------|------|-------|
| Metro                       | 75   | 60   | 77   | 63   | 93   | 87   | 112  | 127  | 159  | 72    |
| Fraser                      | 45   | 51   | 49   | 74   | 99   | 90   | 88   | 113  | 175  | 93    |
| Interior                    | 32   | 20   | 33   | 35   | 37   | 31   | 50   | 45   | 61   | 57    |
| Island                      | 36   | 44   | 34   | 24   | 47   | 46   | 59   | 56   | 61   | 66    |
| Northern                    | 14   | 8    | 8    | 15   | 16   | 19   | 22   | 23   | 28   | 20    |
| Total                       | 202  | 183  | 201  | 211  | 292  | 273  | 331  | 364  | 484  | 308   |
| * 2016 data include Ian May |      |      |      |      |      |      |      |      |      |       |

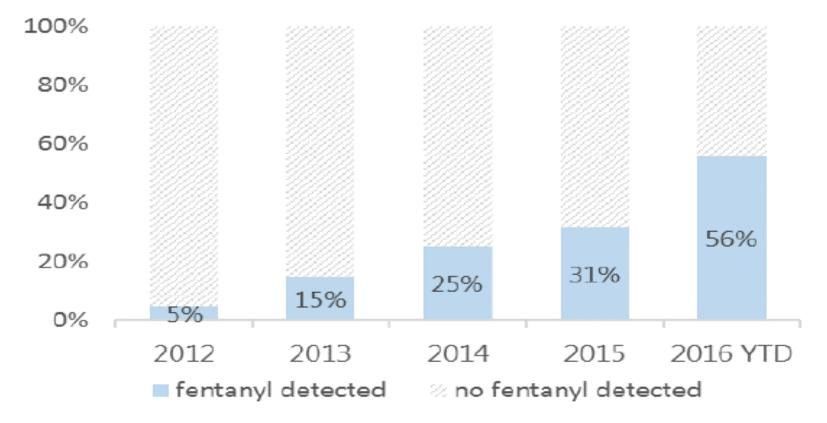
\* 2016 data include Jan-May

<sup>1</sup> Provisional - subject to change as cases are closed

http://www2.gov.bc.ca/assets/gov/public-safety-and-emergencyservices/death-investigation/statistical/illicit-drug.pdf Jun 3, 2016



# Percentage of illicit drug deaths in which fentanyl detected



Data to April 30, 2016

http://www2.gov.bc.ca/assets/gov/public-safety-and-emergencyservices/death-investigation/statistical/illicit-drug.pdf Jun 6, 2016

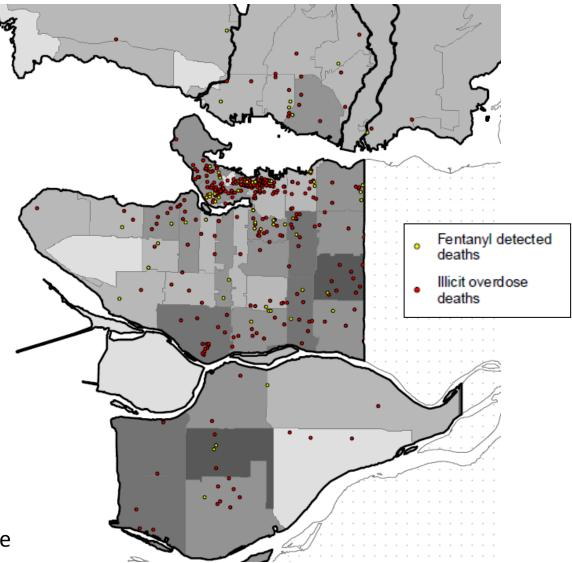


## City of Vancouver Opioid Overdoses and Response

Vancouver City Council June 15, 2016 Dr. Patricia Daly Chief Medical Health Officer



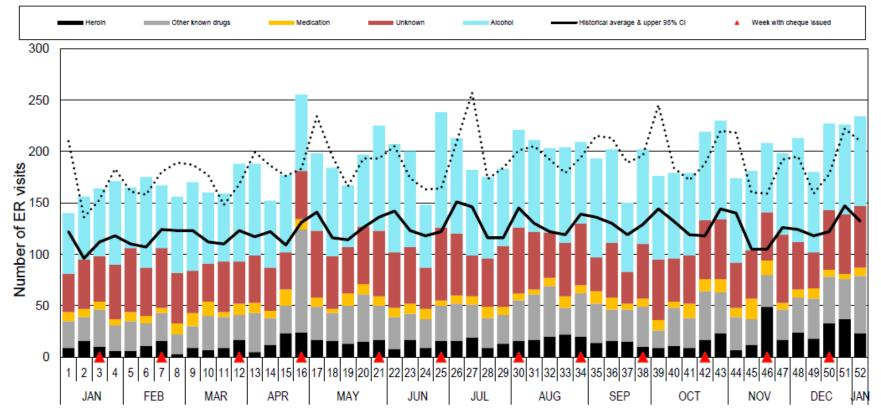
### Location of Illicit Drug Overdose Deaths in Vancouver Coastal Health (2010-2016)



Source: BC Office of the Chief Coroner

## Emergency Room Overdose Visits Vancouver Coastal Health

Figure 1. Number of ER visits related to overdose\* by substance type and epidemiological week. Vancouver Coastal Health, 2015 compared to historical average and 95% confidence limits<sup>†</sup>



### Vancouver Coastal Health Priority Strategy Areas

