### COV Building Portfolio Energy Management Strategy

Presentation to Council Feb 02, 2016







The purpose of the presentation is to update council on our efforts to reduce greenhouse gas emissions from city facilities.



Sunset Community Centre + child care



## Outline



- 1. COV Facilities Portfolio
- 2. Purpose of Facilities Energy Management Strategy
- 3. GHG Reduction Progress to Date
- 4. COV Civic Building Energy Management Strategy
  - Energy Retrofits
  - Continuous Optimization
  - High Performance New Buildings
  - Staff Engagement
  - > Organizational Potential
  - Renewable Energy



#### Killarney Ice Rink





### COV Facilities Portfolio (Including PEF):

Ownership	Number of Buildings	Floor Area (ft2)
City Owned	558	10,524,000
Leased by COV	30	574,000
Operated by COV	10	258,000
Total	598	11,356,000



Van Dusen Visitor's Centre

#### Services:

- Cultural
- Entertainment and Exhibition
- Childcare
- Social
- Housing
- Libraries
- Recreation
- Parks
- Administration
- Service Yards
- Police
- Fire





## Strategy Purpose



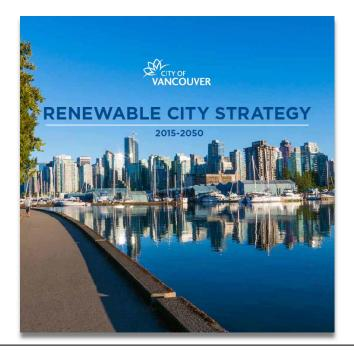
#### Demonstrate leadership in achieving city wide goals and targets:



#### **Greenest City Action Plan**

Green Buildings:

- Reduce GHG emissions in existing buildings by 20% by 2020
- Require all buildings constructed from 2020 onward to be carbon neutral in operations



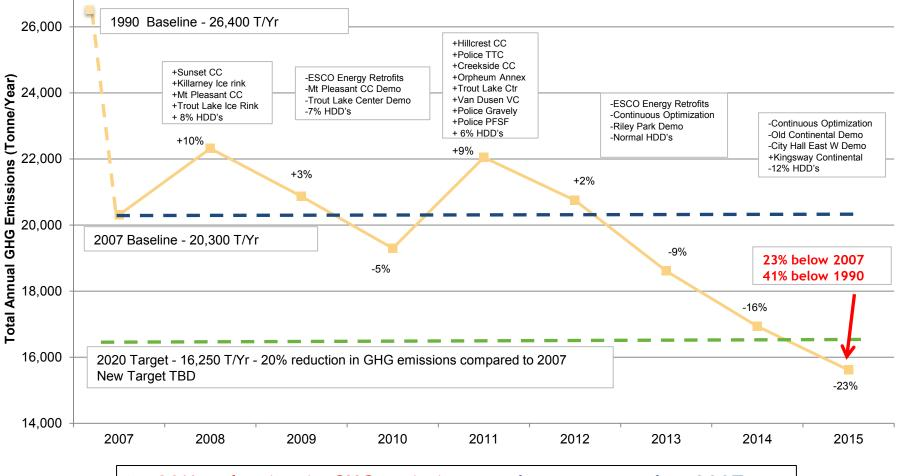
#### Renewable City Strategy

- Reduce GHG emissions by 80% by 2050
- Derive 100% of the energy used in Vancouver from renewable energy sources by 2050





#### **COV Civic Buildings - GHG Emission Reduction Progress**

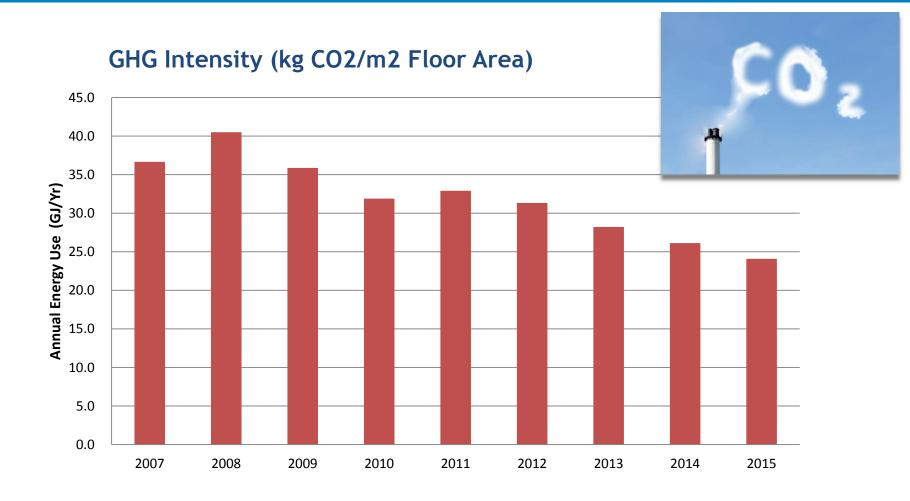


23% reduction in GHG emissions to date compared to 2007 despite a 20% increase in city owned building floor area



## **COV Facilities GHG Emission Intensity**





GHG emission intensity for REFM buildings has decreased by 34% since 2007.
 Portfolio floor area has increased by 20% since 2007



## COV Facilities Energy Management Strategy



#### 1. Energy Retrofits

- > Building energy retrofits and capital improvement projects
- > 6 to 10% GHG reduction

#### 2. Continuous Optimization

- Building control tune-ups
- ➢ 6 to 10% GHG reduction

#### 3. New Buildings

- Energy and GHG performance standards
- > 5 to 10% GHG reduction for renewal

#### 4. Staff Engagement

- Behavioral change Projects
- > 1 to 5% GHG reduction

#### 5. Organizational Potential

- > Council/CMT decisions related to new additions, renewal, disposal, and demolition of facilities
- > 5 to 10% short term potential GHG reduction
- 6. Renewable Energy
  - > Switching to low carbon fuel sources solar, biomass, RNG, low carbon district energy
  - 10 to 25% or greater potential GHG reduction



Creekside Community Centre + child care



### Strategy 1 Energy Retrofits and Capital Maintenance Projects



#### **Energy Retrofits**

Retrofit of HVAC, building envelope, lighting, and other energy consuming systems

#### Projects

- > ESCO (Energy Service Company) Retrofit Program 2006 to 2012:
  - 31 of largest city owned buildings retrofit (35% of portfolio area)
  - 10% GHG reduction, \$500K per year annual cost savings
- Current Targeted Energy Retrofits:
  - Larger capital projects identified through benchmarking, energy audits and Continuous Optimization
  - Ongoing capital maintenance projects





#	Building	GHG Reduction (%)
1	Kerrisdale Arena	65%
2	Sunset Nursery	52%
3	Museum/Archive	51%
4	Templeton Pool	44%
5	Renfrew CC	38%
6	Hastings CC	36%
7	Kensington CC	36%
8	Kitsilano Arena	34%
9	Sunset Arena	32%
10	West Annex	29%
11	Langara Golf Course	29%
12	City Hall	28%
13	Second Beach Pool	28%
14	Parks Admin Bldg	27%
15	Kitsilano Pool	27%
16	False Creek CC	27%
17	New Brighton Pool	26%
18	Vancouver Aquatic C	24%

#	Building	GHG Reduction (%)
19	West End CC	24%
20	National Yard	22%
21	Bloedel Conservatory	21%
22	Manitoba Yard	16%
23	Round House CC	16%
24	Lord Byng Pool	15%
25	Ray-Cam	14%
26	Douglas Park CC	14%
27	McCleery Golf Course	14%
28	Marpole-Oakridge CC	11%
29	Library Square	7%
30	Champlain Heights CC	7%
31	Kitsilano CC	5%
32	Fraser View Golf Course	3%
33	Dunbar CC	3%
34	Kerrisdale CC	2%
35	Evans Yard	1%
36	Vandusen Gardens	1%





### Strategy 1 Recent Energy Retrofit/Capital Maintenance Project Stancouver

#### **Current Energy Efficiency Capital Projects**

4	Killerney CC	Deilers best reservery ventilation IN/water treatment retrofite	42	Hastings Community Contro	Controle ungrado
	Killarney CC	Boilers, heat recovery, ventilation, UV water treatment retrofits		Hastings Community Centre	Controls upgrade
	Hillcrest CC	Pool heat exchangers, ventilation, UV water treatment	44	Kitsilano Arena	Parking lot LED lighting
3	QET/Playhouse & Orpheum	Lighting Retrofits		Gathering Place Cafeteria	RTU1 and 2 Replacement with CO2 Control
	Orpheum	Electrical Panels and Lighting Retrofit		Hillcrest CC	Air Curtain
С	QET/Orpheum	DDC Lighitng Control Upgrade	4/	Animal Control Shelter	Replace two boilers
,	Kits, 2nd Beach, New Brighton Pools	Pool windbreaks	40	Domodo Upstings	Ef Deckaged Terminel Air Conditioning Units
	Museum of Vancouver	Control system upgrade	48 49	Ramada Hastings Lost Lagoon Fountain	56 Packaged Terminal Air Conditioning Units Pump and lighting retrofit
	Library Square	Chiller VFD's and Control upgrade		2780 W Broadway	Lighting Retrofits
	Manitoba works Yard	DDC Control Upgrade	50	Dunbar CC	Boilers Replacement & DDC System
	National Yard	DDC control Upgrade		Kitsilano CC	Boilers Replacement & DDC System
	Sunset CC	Fancoil and DDC control upgrade		Douglas Park CC	Boiler Replacement
	Bloedel Conservatory	Lighting Audit/Coloured LED's		West Point Grev CC	Boiler Replacement
	Clean Energy Canada Solar	Solar PV on City Buildings		P5 & P9 Southeast False Creek	Solar Retrofits
	Hillcrest CC	Lighting Audit	56	VanDusen Visitor Center	Energy Export Retrofit
	Hillcrest CC	Brine Piping Insulation		Library Square	Chiller Pump VFD's & Controls
	Museum of Vancouver	Lighting Audit	58	Vancity	Lighting Retrofit
	Roundhouse CC	Lighting Retrofit	59	Sunset CC	Gym AHU VFD's
	Library Square	Lighting Retrofits		450-456 W Broadway	Lighting Retrofit - T-12's
	2780 E Broadway	Boilers, AHU, DDC Control System Upgrade	61	Bloedel Conservatory	Glazing, Doors
	2780 E Broadway	Lighting Audit		New Continental	High Efficiency Boiler
	2780 E Broadway	Tenant Sub Metering		Gathering Place Heat Pumps	Replacement of 28 Heat Pumps
	VPD Cambie CFL Potlights	Lighting CFL to LED		Firehall #19	Unit Heater upgrades
	Lost Lagoon Fountain	Pump and lighting retrofit	65	Orpheum	Chiller Replacement & AHU VFD's
	VanDusen	Net Zero Energy Study		Queen Elizabeth Theater	Chiller Replacement
25	Memorial Change Rooms	Boiler Replacement		Gathering Place	LED Lighting retrofit
26	Manitoba Works Yard	Replacement of 25 radiant heaters in EQS and QSL buildings		456 Industrial	High Efficiency RTU's
	Grandville Hotel	Double Pane Windows		457 Industrial Lighting	Exterior LED lights
28	Kits Pool	Replace Pool Boiler		281 Industrial	New boiler and lighting
29	Kerrisdale CC	Repalce two RTU's	71	Kiwassa Neighbourhoud House	Replacement of 3 RTU's
30	Douglas Park CC	Space heating boiler and dhw boiler	72	Waterfront Lights and Fan	Power Factor Correction
31	Police Tactical Training Centre	Two boilers	73	Queen Elizabeth Theater	Power Factor Correction
32	PNE - Agrodome (Rink/Arena)	Replace Dominion Bridge boiler and two DHW boilers	74	Orpheum Theater	Power Factor Correction
33	PNE Garden Auditorium	Replace three boilers	75	Computer Green IT program	Computers, Servers, Power Management, Printer Optimization
34	Marpole Place	Replace Superhot boiler	76	450 West Broadway	RTU Replacement - 2x3 tonne
35	Rose Court	Furnaces	77	2780 W Broadway	Replacement of four rooftop units
36	Fraserview Branch Library	Three condensing furnaces	78	CBC 750 Hamilton St	Lighting Retrofit
37	Barclay Heritage Square	Furnaces to electric baseboard	79	Killarney Rink	Heat pump heat recovery adjustments
38	Carnegie CC	Replace hydronic MAU unit with Heat Pump	80	Orpheum Annex	Power Factor Correction
39	PNE Colluseum	Replace 29 Heat pumps and cooling tower	81	Hillcrest	Icerink Brine Piping Insulation
40	2780 E Broadway	Replace multiple packaged RTU's	82	Roundhouse CC	Efficient Heating loop pumps
41	Kent transfer station	Replace two heat/cool RTU's	83	Kerrisdale Arena	Ice rink heat recovery repair
42	Dunbar CC	Replace three RTU's			

### Strategy 2 Continuous Optimization



#### **Projects:**

- BC Hydro Partnership 21 large buildings
- Numerous in-house optimization projects
  - (Police TTC, Bloedel, VanDusen, P5&P9 solar, Killarney Rink, 2780 E Broadway, 312 Main, etc.)

#### **Process Improvements:**

- New Optimization manager position created in Facilities Operations
- Dedicated optimization DDC Tech reports to new Operations Manager

#### Business Case:

- Phase 1 COP \$500K implementation cost, 1.5 year payback, 13% energy savings,
- Phase 1 estimated to achieve 854 T/Year GHG Savings
   = 4% of total portfolio emissions

	City Hall Campus-City Hall & East Wing	
,	City Hall West Annex-Vancity	
,	Museum of Vancouver	
,	Library Square-Library & Tenants	
,	Manitoba Works Yard	
,	National Works Yard	
,	Mt Pleasant Community Center	
,	Vancouver Aquatic Centre	
•	The Sunset Community Centre	
<u>C</u> (	OP Phase 2 Sites	
C(	Orpheum Theatre	
	Orpheum Theatre Queen Elizabeth Theatre	
<u>C</u>	Orpheum Theatre Queen Elizabeth Theatre Hillcrest Community Center	
	Orpheum Theatre Queen Elizabeth Theatre Hillcrest Community Center Killarney Community Center	
C(	Orpheum Theatre Queen Elizabeth Theatre Hillcrest Community Center	
C (	Orpheum Theatre Queen Elizabeth Theatre Hillcrest Community Center Killarney Community Center Kerrisdale Community Center	
	Orpheum Theatre Queen Elizabeth Theatre Hillcrest Community Center Killarney Community Center Kerrisdale Community Center Renfrew Community Centre	
	Orpheum Theatre Queen Elizabeth Theatre Hillcrest Community Center Killarney Community Center Kerrisdale Community Center Renfrew Community Centre Kitsilano Community Center	BB.
	Orpheum Theatre Queen Elizabeth Theatre Hillcrest Community Center Killarney Community Center Kerrisdale Community Center Renfrew Community Centre Kitsilano Community Center Dunbar Community Center	88 12.1*
	Orpheum Theatre Queen Elizabeth Theatre Hillcrest Community Center Killarney Community Center Kerrisdale Community Center Renfrew Community Centre Kitsilano Community Center Dunbar Community Center Police Tactical Training Center	88 88 12.1 *****



### Strategy 2 Continuous Optimization - Examples



#### Police Tactical Training Center and PFSF Optimization



#### 2011 to 2015

- ➢ 43% Natural Gas Reduction
- > 9% Electricity Reduction
- ➢ 42% GHG Reduction

#### City Hall - Optimization and Renewable Natural Gas



#### 2006 to 2014

- > 27% Gas Reduction
- ➢ 33% Electricity Reduction
- ➢ 92% GHG Reduction





### Strategy 2 Continuous Optimization - Pool Windbreaks



### Second Beach and Kits Pool Windbreak Project

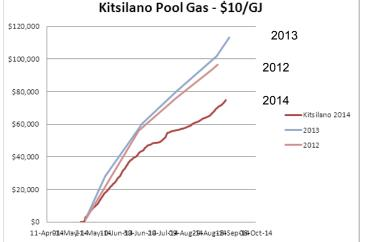
- > 30% reduction in natural gas consumption & GHG Emissions
- \$45k/year cost savings over summer 2014

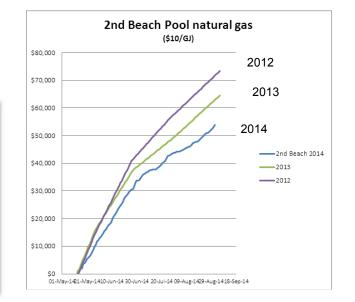






. Kapardana din madia di

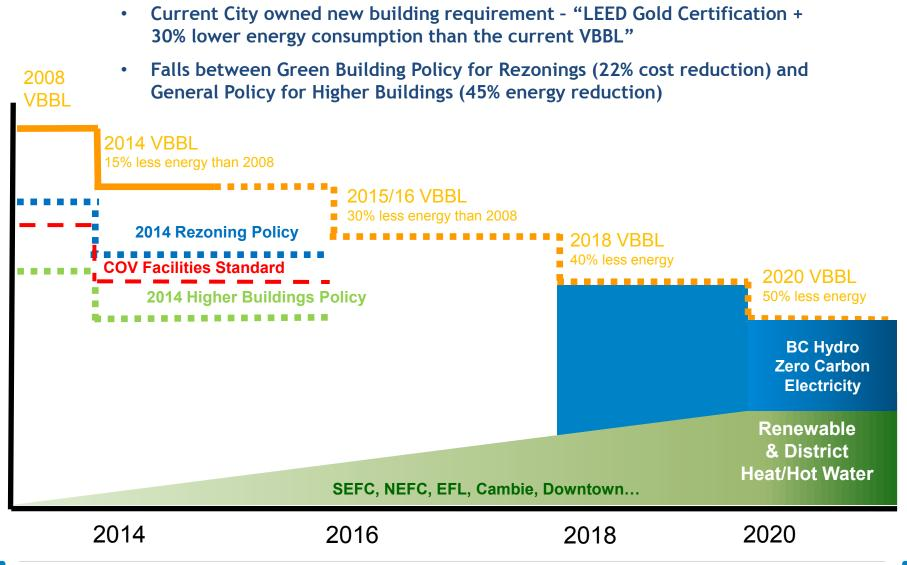






### Strategy 3 High Performance New Construction Standard







### Strategy 3 High Performance New Construction Standard



### Demonstrating Support for City's Zero Emission New (ZEN) Buildings Plan

#### Pilot projects:

- Firehall No.17 Passive House Certification
- > New City Owned Childcares Potential for Passive House Certification



Firehall No.17- Proposed Rendering

Trout Lake Community Centre + rink + child care



### Strategy 4 Staff Engagement



#### **Energy Champions Program**

- 40 Energy Champions at 26 Parks Board sites and 14 Libraries
- > Monthly Staff Engagement Campaigns
- Consultant Funded by BC Hydro

#### **REFM Green Team**

- > 8 REFM staff from planning, development, and operations
- Deliver staff engagement programs supporting the REFM Departmental Action Plan for Green Operations

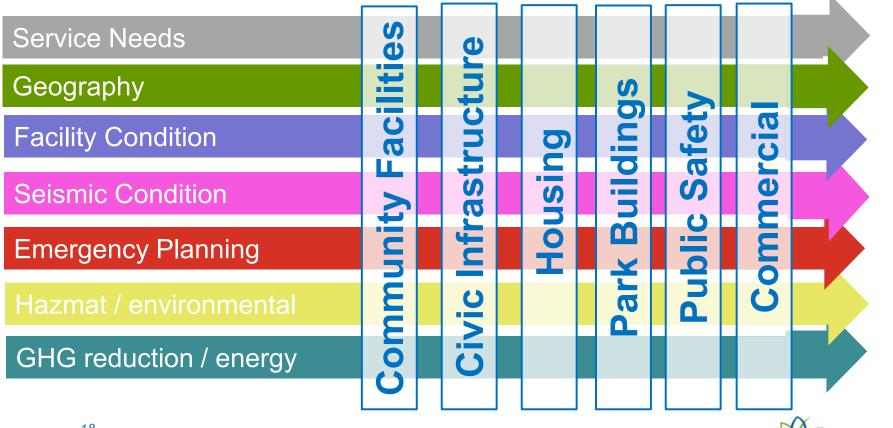






### Strategy 5 Organizational Potential

### Key Decisions: Renewal? Disposal? Upgrade? New?



CITY OF

OUVFR

### Strategy 6 Renewable Energy

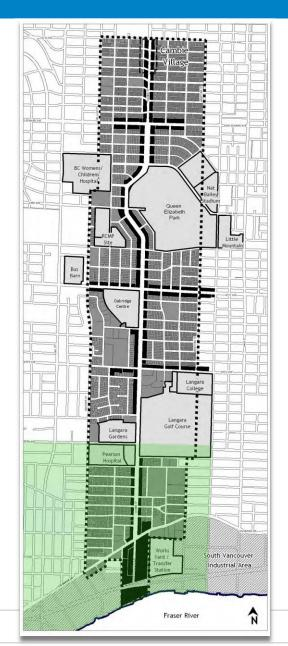


### Renewable Energy/Low Carbon Fuel Source Opportunities to meet 2050 target of 100% renewables:

- Biomass Boilers
- Solar PV / Thermal
- Biogass / Renewable Natural Gas
- District Energy
  - Creative Energy downtown core low carbon conversion
  - Cambie Corridor low carbon district energy

#### **GHG Reduction from Low Carbon District Energy**

	GHG	GHG			
	Savings	Reduction			
Creative Energy - Central Heat	(T/Y)	%			
Queen Elizabeth Theatre	399	2.1%			
Central Library	254	1.3%			
Roundhouse Community Centre	112	0.6%			
150 Water/151 Cordova VFS	188	1.0%			
Aquatic Center	726	3.8%			
Sub Total	1,679	8.8%			
Cambie Corridor	Cambie Corridor				
Mt Pleasant CC	363	1.9%			
City Hall	363	1.9%			
Van City	35	0.2%			
450 W Broadway	200	1.1%			
VPD Cambie	109	0.6%			
Hillcrest CC	1,391	7.3%			
Manitoba Works Yard	885	4.7%			
Sub Total	2,461.4	17.6%			
Total	4,141	26.4%			





# Thank You

For more information contact: Craig Edwards, Manager of Energy and Utilities craig.edwards@vancouver.ca



