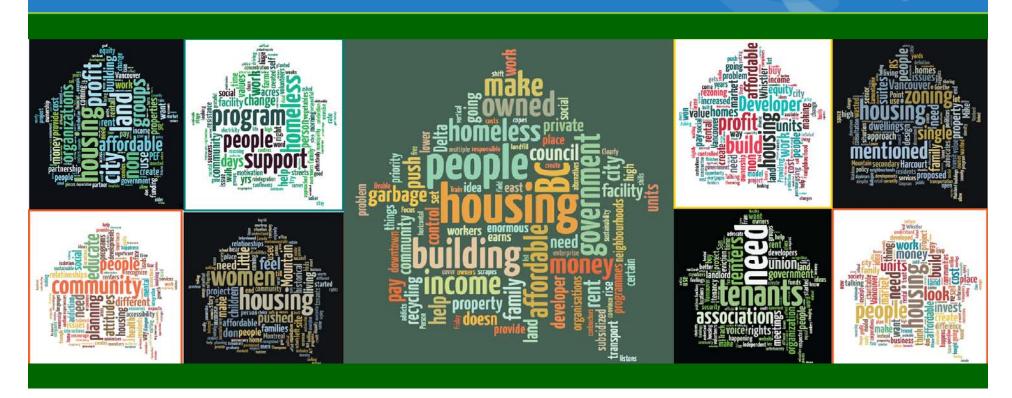
Housing and Homelessness Strategy 2012-2021



A home for everyone

Presentation to Council July 26, 2011



Housing & Homelessness Strategy 2012-2021





The City's Mission

Create a city of communities which cares about its people, its environment and the opportunities to live, work and prosper



Goals

- 1. End street homelessness by 2015
- 2. Increase affordable housing choices for all Vancouverites





Making Progress What we have done (2008 - 2011)

- ✓ HEAT & Winter Response
- ✓ Interim/intermediate housing options
- ✓ Permanent supportive housing
- ✓ Community mobilization
- ✓ Urban Health Initiative
- **✓** STIR
- ✓ Secondary Suites & Laneway Housing
- ✓ Cambie Corridor Affordable Housing Policy

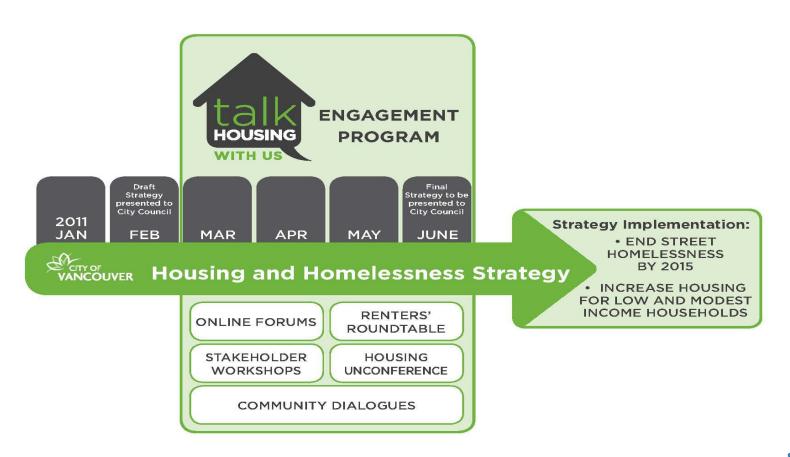




Draft Housing and Homelessness Strategies Feb 1st 2011

- 1. Provide land for 1200 supportive housing units
- 2. House local homeless locally
- 3. Tailor zoning approaches and conditions to meet local housing needs and opportunities
- 4. Integrate successful strategies for rental inventory into current neighbourhood planning initiatives.
- 5. Publish Regular Report Card

Talk Housing With Us Engagement Program

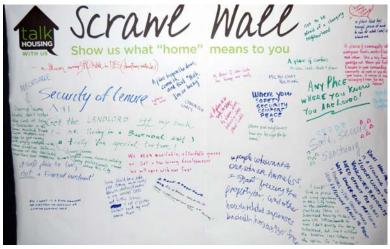




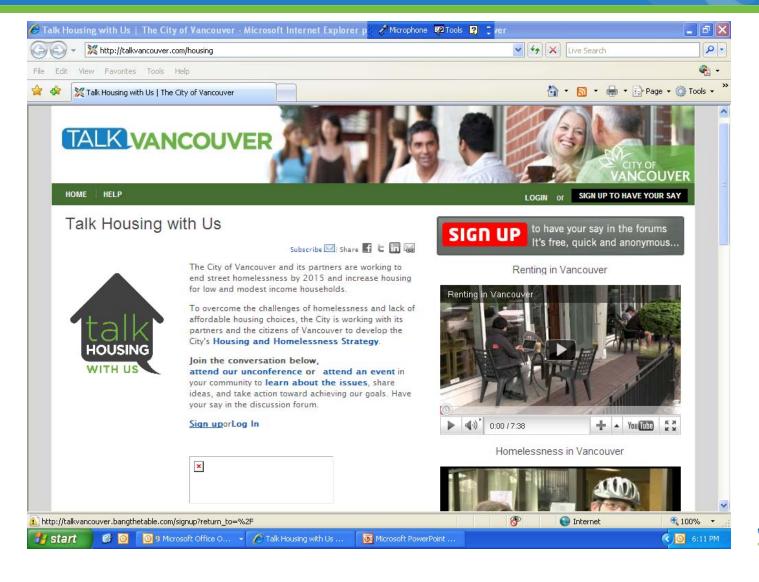
Talk Housing With Us Engagement Program Public Events







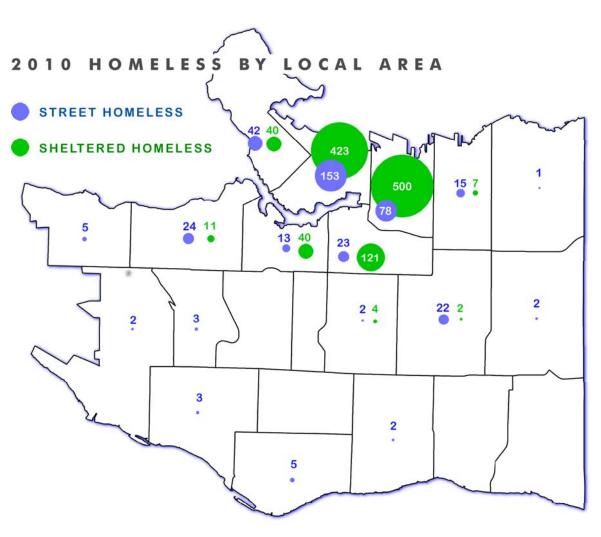
Talk Housing With Us On-line forum





- ✓ Low-barrier shelters are effective (e.g. HEAT Shelters)
- ✓ Pets, loved ones, no max length of stay, food





- ✓ Location is key
- ✓ Assists with solutions to homelessness



- ✓ Basic services have a positive impact on homeless
- ✓ Primary health care
- ✓ Food security

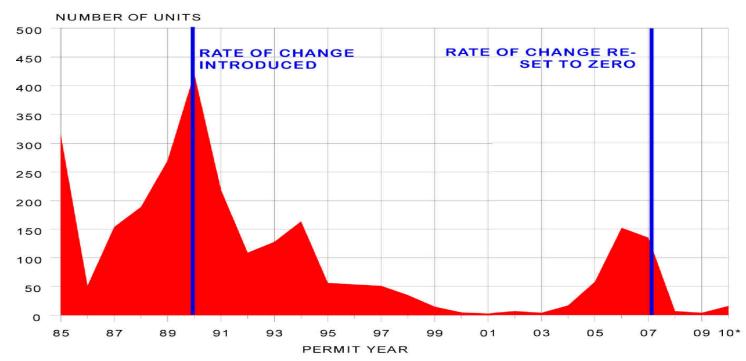






- ✓ Rate of Change regulations
- ✓ Prevents loss of rental housing
- ✓ Consider incentives to encourage maintenance

MARKET-RENTAL DWELLING UNITS DEMOLISHED EACH YEAR IN RM & FM ZONES, PERMITS FOR 3 OR MORE UNITS





- ✓ STIR program successful
- ✓ Encourages purpose-built market rental
- ✓ Room for improvement









✓ Renters face significant challenges finding & keeping their housing



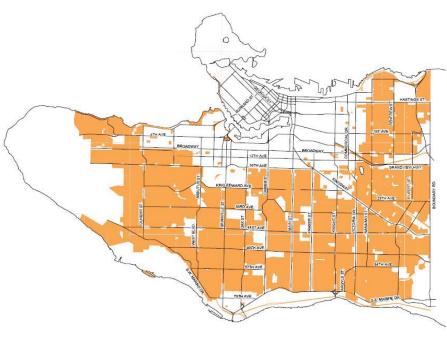






- ✓ Minor changes to existing city policies & regulations
- ✓ Significant impacts e.g. secondary suites







- ✓ Broaden partnerships
- ✓ Including new sectors and organizations builds success

Interfaith Community Infrastructure Canada HRDC Canada P3 Canada Fund Citizen's Organizations **BC** Ministry of health Foundations Non-profit Societies **BC** Housing Development Industry Meiro Vancouver Housing advocates Financial institutions HOUSING PROVIDERS Vancouver Coastal Health **Business Improvement Assocations** Universities

Housing and Homelessness Strategy 2012-2021

- ✓ 3 Year Action Plans
- ✓ Corresponds to capital cycles





Affordable Housing & The Housing Continuum



- ✓ Can be found along the whole housing continuum
- Can be provided by the City, government, non-profit, community and for-profit partners
- ✓ Degree of housing affordability results from the relationship between cost of housing & household income
- ✓ Not a static concept



3 Strategic Directions







Increase the supply of affordable housing

Encourage a housing mix across all neighbourhoods that enhances quality of life

Provide strong leadership and support partners to enhance housing stability

HOUSING CONTINUUM

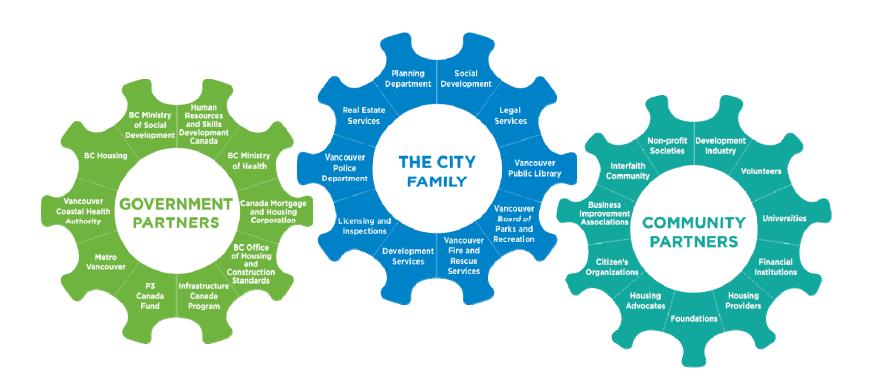
Shelters SROs Supportive Housing Non-market (Social Housing) Non-market Rental (Social Housing) Purpose-built Rental Secondary Suites Rented Condos Condos

ENDING HOMELESSNESS

RENTAL HOUSING

OWNERSHIP

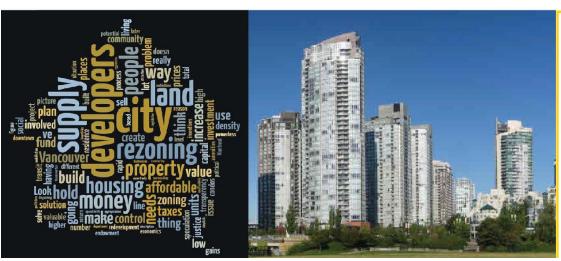
We need to work with our partners








Increase the supply of affordable housing









- 2,900 new supportive housing units
 - Phase I: 1,700 units (2011 2013)
 - Phase 2: 450 units (2013 2015)
 - Phase 3: 750 units (2015 2021)
- 5,000 new social housing units
 - 1,000 are replacement SRO rooms with selfcontained Social Housing
- 11,000 new market rental housing units
 - 5,000 purpose-built rental
 - 6,000 secondary market
- 20,000 new ownership housing units



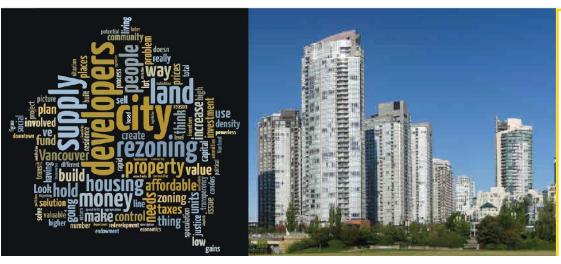






Priority Action 1

Optimize the City's use of land, capital grants, incentives, and other resources to lever and support housing partnerships.



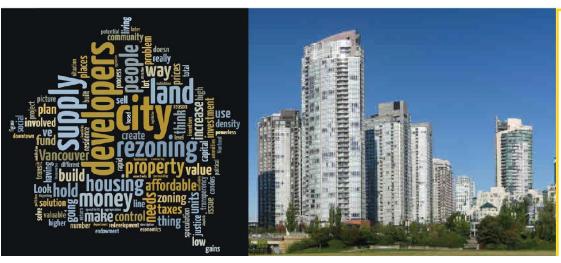






Priority Action 2

Refine and develop new zoning approaches, development tools and rental incentives










Priority Action 3

Pursue a new business model to enhance delivery of affordable housing









Encourage a housing mix across all neighbourhoods that enhances quality of life








Encourage a housing mix in all neighbourhoods

Priority Action 1

Protect the existing rental stock by:

- maintaining and exploring opportunities to improve Rate of Change Regulations and SRA Bylaw
- providing incentives for upgrades
- improving property and tenancy management practices











Encourage a housing mix in all neighbourhoods

Priority Actions 2

Target low barrier shelter, supportive housing and social housing:

- In neighbourhoods with significant homeless populations and limited capacity
- Specific populations (youth, urban Aboriginal, women, mentally-ill, etc..)











Encourage a housing mix in all neighbourhoods

Priority Action 3

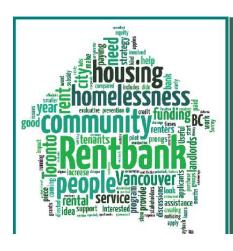
Use financial and regulatory tools to encourage a variety of housing types and tenures that meet the needs of diverse households






Provide strong leadership and support partners to enhance housing stability











STRATEGIC DIRECTION 3 Leadership and partners

Priority Actions 1

Enhance support to renters










STRATEGIC DIRECTION 3 Leadership and partners

Priority Action 2

Strengthen the focus of the Urban Health Initiative on homelessness, with an emphasis on improving health, safety, food security, employment, and social supports










STRATEGIC DIRECTION 3 Leadership and partners

Priority Action 3

Demonstrate leadership in research and innovation to create improved housing options for our diverse population










Leadership and partners


STRATEGIC DIRECTION 3

Priority Action 4

Focus our efforts with partners on preventing and eliminating homelessness







Measuring Our Performance Annual Report Card

REPORT CARD

- Homeless Count
- Shelter data
- SRO numbers, rent levels, incomes of those living in SROs
- Rental housing number, type, rental levels vacancy rates, demolitions
- Ownership analysis number, type, sale prices



Thank-you & Questions

